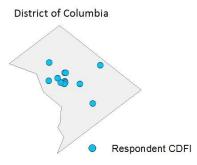
## **DISTRICT OF COLUMBIA**

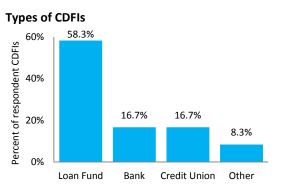
Number of respondent CDFIs: 12 Total number of CDFIs: 16 Response rate: 75.0%

CDFI Geographic Service Provision in D.C.	Number of
	Respondent CDFIs
National	3
Multistate (includes CDFIs headquartered in	8
other states that serve D.C.)	
Single state	1
Multi-census tract	2



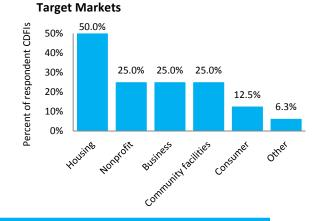
Note: One D.C. respondent (8.3 percent) selected "Don't know."

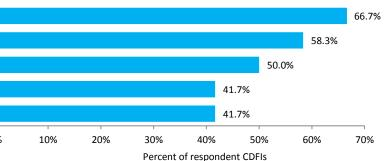
**Source:** Survey results from the Federal Reserve Bank of Richmond's 2015 Survey of CDFIs in the Southeast.



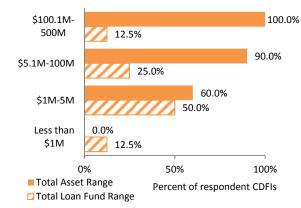
## **Top Five Products and Services Provided**







## **Dollar Ranges of Total Assets and Loan Funds**



## Non-Lending Programs and Services Provided

