Appendix: CDFI Response Profiles by Geography

These profiles provide an overview of CDFI responses in the Fifth District and in each of the Southeastern states included in the survey. Results reported vary based on the sample size of the respective state, and capitalization data is only reported for states with more than 10 observations. Due to data limitations, not all CDFI headquarters are represented on state-level maps. All data in this appendix come from the Federal Reserve Bank of Richmond's 2015 Survey of CDFIs in the Southeast.

FIFTH DISTRICT

The Fifth Federal Reserve District comprises the District of Columbia, Maryland, North Carolina, South Carolina, Virginia and most of West Virginia, and is served by the Federal Reserve Bank of Richmond.

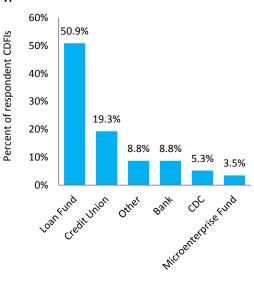
Number of respondent CDFIs: 58 Total number of CDFIs: 76 Response rate: 76.3%

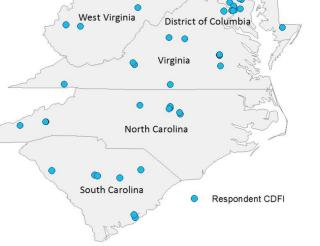
CDFI Geographic Service Provision in the Fifth District	Number of Respondent CDFIs
National	8
Multistate	13
Single state	13
Multicounty	10
Single county	4
Multicity	2
Single city	2
Multi-census tract	2
Single census tract	1

Note: Two Fifth District respondents (3.4 percent) selected "Other," and gave no further information. One Fifth District respondent (1.7 percent) did not respond to this question.

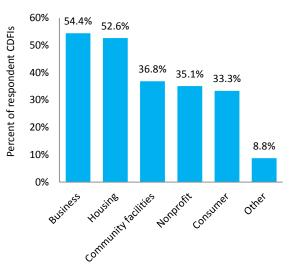
Source: Survey results from the Federal Reserve Bank of Richmond's 2015 Survey of CDFIs in the Southeast.





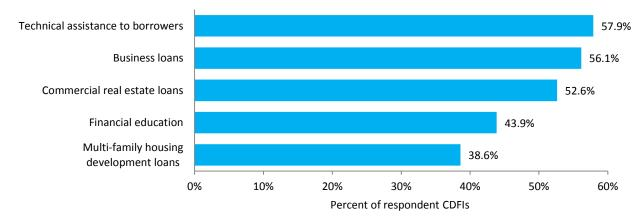


o Maryland

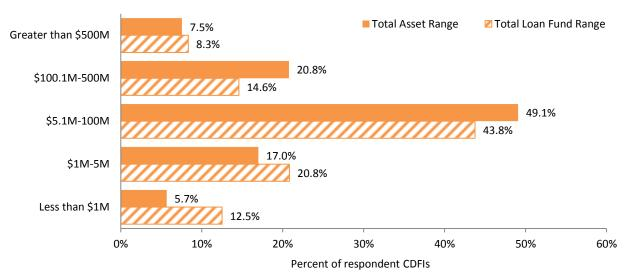


Target Markets

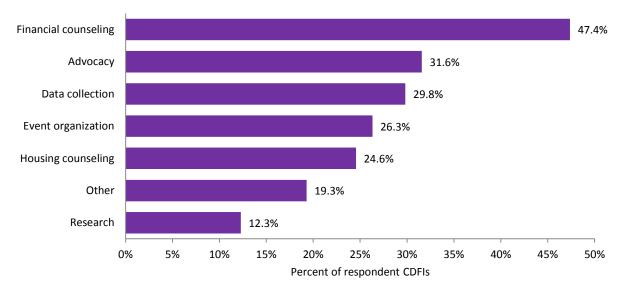
Top Five Products and Services Offered



Dollar Ranges of Total Assets and Loan Funds



Non-Lending Programs and Services Provided



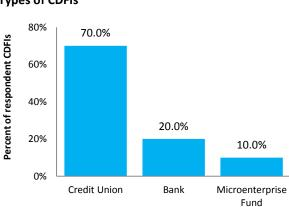
ALABAMA

Number of respondent CDFIs: 11 Total number of CDFIs: 19 Response rate: 57.9%

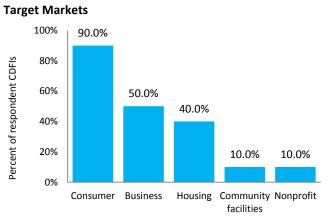
CDFI Geographic Service Provision in Alabama	Number of Respondent CDFIs
Multistate (includes CDFIs headquartered in other states that serve Alabama)	5
Multicounty	3
Single county	2
Multi-census tract	1

Note: No national CDFIs headquartered in Alabama are represented in the survey sample. Three Alabama respondents (30.0 percent) selected "Don't know."

Source: Survey results from the Federal Reserve Bank of Richmond's 2015 Survey of CDFIs in the Southeast.



Types of CDFIs

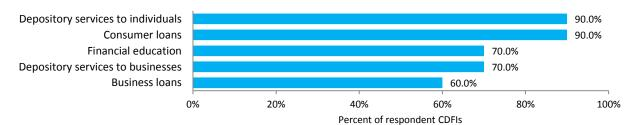


0

Alabama

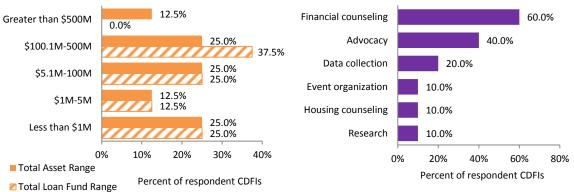
Respondent CDFI

Top Five Products and Services Provided





Non-Lending Programs and Services Provided



Community Scope | Volume 4, Issue

ARKANSAS

Number of respondent CDFIs: 3 Total number of CDFIs: 7 Response rate: 42.9%

CDFI Geographic Service	Number of
Provision in Arkansas	Respondent CDFIs
National	1
Multistate (includes CDFIs	2
headquartered in other states	
that serve Arkansas)	

Note: One Arkansas respondent (33.3 percent) selected "Other" and gave no further information.

Source: Survey results from the Federal Reserve Bank of Richmond's 2015 Survey of CDFIs in the Southeast.

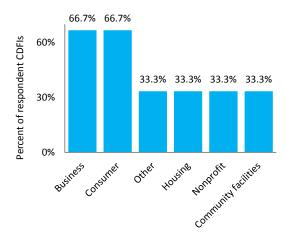
Types of CDFIs

Each of the following types had one response:

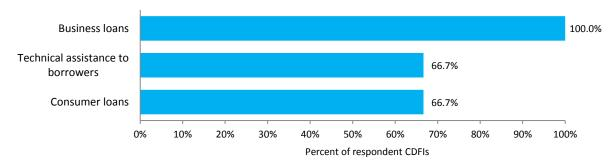
- Loan Fund
- Bank
- Other



Target Markets



Top Three Products and Services Provided



Dollar Ranges of Total Assets and Loan Funds

Data not reported because of too few observations.

Non-Lending Programs and Services Provided

Each of the following functions had one response:

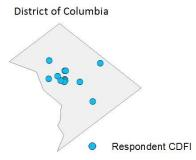
- Event organization
- Financial counseling
- Housing counseling

- Advocacy
- Data collection
- Research

DISTRICT OF COLUMBIA

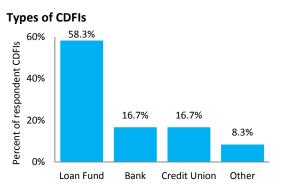
Number of respondent CDFIs: 12 Total number of CDFIs: 16 Response rate: 75.0%

CDFI Geographic Service Provision in D.C.	Number of
	Respondent CDFIs
National	3
Multistate (includes CDFIs headquartered in	8
other states that serve D.C.)	
Single state	1
Multi-census tract	2



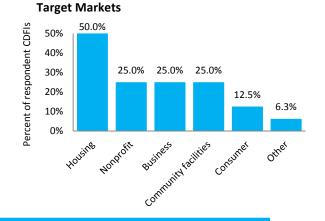
Note: One D.C. respondent (8.3 percent) selected "Don't know."

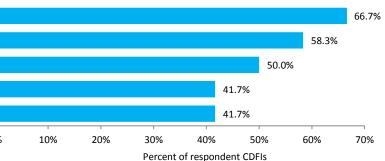
Source: Survey results from the Federal Reserve Bank of Richmond's 2015 Survey of CDFIs in the Southeast.



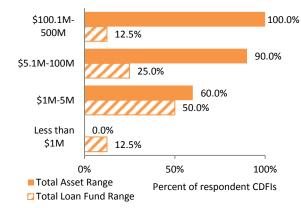
Top Five Products and Services Provided



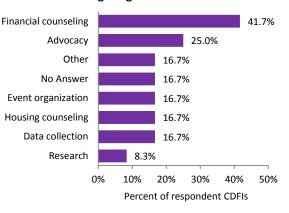




Dollar Ranges of Total Assets and Loan Funds



Non-Lending Programs and Services Provided



Community Scope | Volume 4, Issue 1

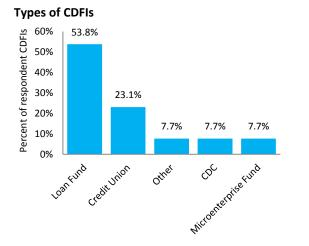
FLORIDA

Number of respondent CDFIs: 13 Total number of CDFIs: 26 Response rate: 50.0%

CDFI Geographic Service Provision in Florida	Number of Respondent CDFIs
Multistate (includes CDFIs headquartered in other states that serve Florida)	4
Single state	4
Multicounty	7
Single city	1

Note: No national CDFIs headquartered in Florida are represented in the survey sample.

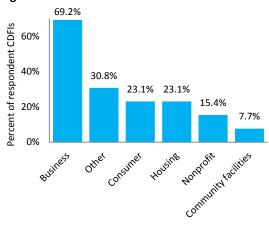
Source: Survey results from the Federal Reserve Bank of Richmond's 2015 Survey of CDFIs in the Southeast.

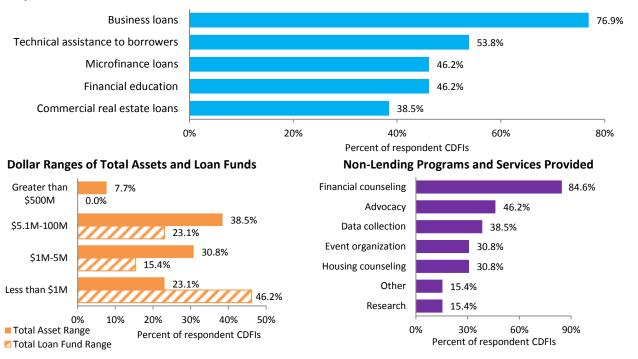


Top Five Products and Services Provided



Target Markets



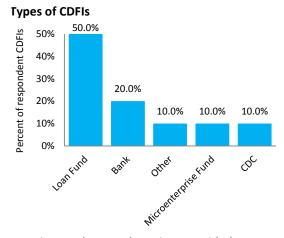


GEORGIA

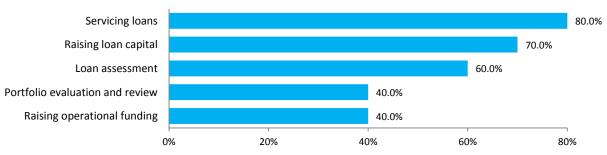
Number of respondent CDFIs: 10 Total number of CDFIs: 16 Response rate: 62.5%

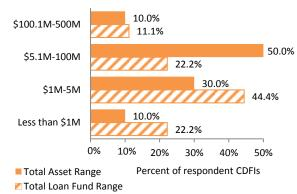
CDFI Geographic Service Provision in Georgia	Number of Respondent CDFIs
National	1
Multistate (includes CDFIs	6
headquartered in other states that serve	
Georgia)	
Single state	4
Multicounty	3

Source: Survey results from the Federal Reserve Bank of Richmond's 2015 Survey of CDFIs in the Southeast.

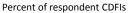


Top Five Products and Services Provided

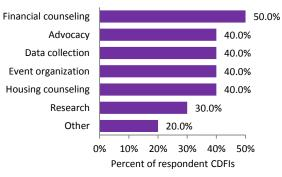




Dollar Ranges of Total Assets and Loan Funds

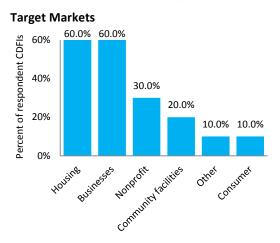


Non-Lending Programs and Services Provided





Georgia



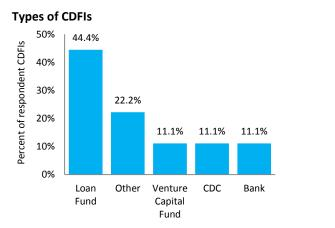


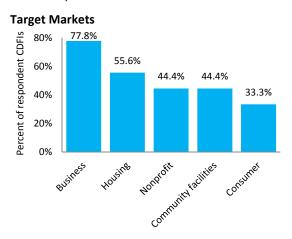
KENTUCKY

Number of respondent CDFIs: 9 Total number of CDFIs: 12 Response rate: 75.0%

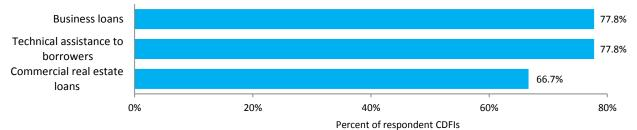
CDFI Geographic Service	Number of
Provision in Kentucky	Respondent CDFIs
Multistate (includes CDFIs	4
headquartered in other states	
that serve Kentucky)	
Single state	4
Multicounty	3
Single county	1

Note: No national CDFIs headquartered in Kentucky are represented in the survey sample. **Source:** Survey results from the Federal Reserve Bank of Richmond's 2015 Survey of CDFIs in the Southeast.





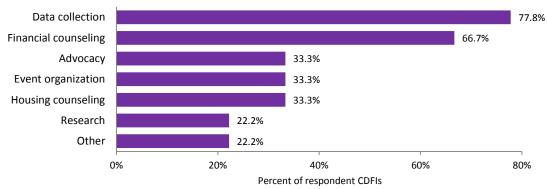
Top Three Products and Services Provided



Dollar Ranges of Total Assets and Loan Funds

Data not reported because of too few observations.

Non-Lending Programs and Services Provided

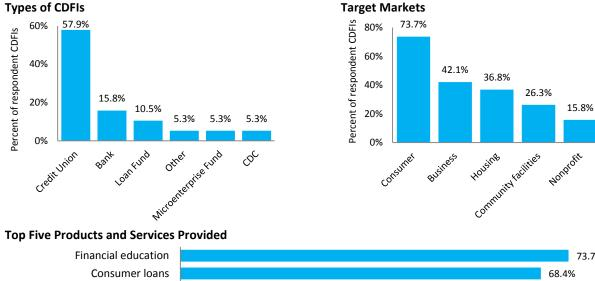


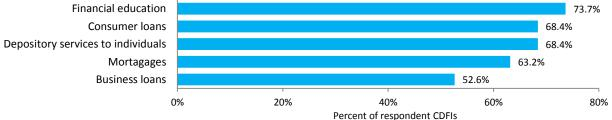
LOUISIANA

Number of respondent CDFIs: 19 Total number of CDFIs: 42 Response rate: 45.2%

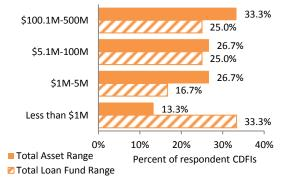
CDFI Geographic Service Provision in Louisiana	Number of Respondent CDFIs	
Multistate (includes CDFIs	4	2
headquartered in other states that		and the second sec
serve Louisiana)		} Louisiana
Single state	8	• • ~
Multicounty	2	
Single county	1	ton or
Multicity	2	at the second of
Multi-census tract	2	Respondent CDFI

Note: No national CDFIs headquartered in Louisiana are represented in the survey sample. **Source:** Survey results from the Federal Reserve Bank of Richmond's 2015 Survey of CDFIs in the Southeast.

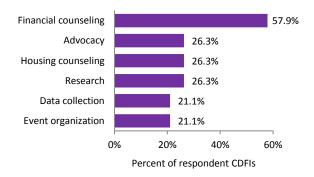




Dollar Ranges of Total Assets and Loan Funds



Non-Lending Programs and Services Provided



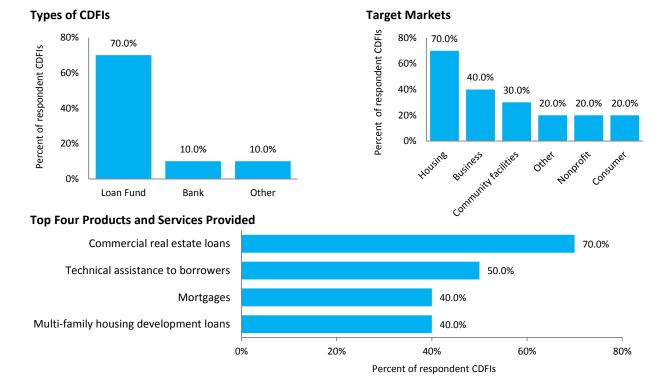
MARYLAND

Number of respondent CDFIs: 10 Total number of CDFIs: 14 Response rate: 71.4%

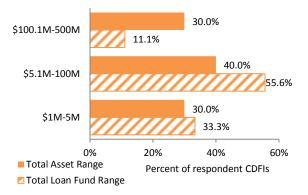
CDFI Geographic Service Provision in Maryland	Number of Respondent CDFIs
National	3
Multistate (includes CDFIs	11
headquartered in other states	
that serve Maryland)	
Single state	1
Single county	1
Multicity	1
Single city	2



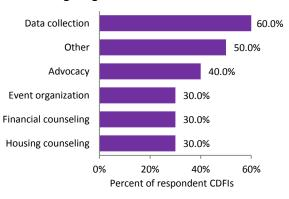
Source: Survey results from the Federal Reserve Bank of Richmond's 2015 Survey of CDFIs in the Southeast.



Dollar Ranges of Total Assets and Loan Funds



Non-Lending Programs and Services Provided



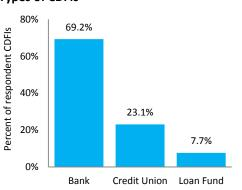
MISSISSIPPI

Number of respondent CDFIs: 14 Total number of CDFIs: 45 Response rate: 31.1%

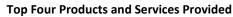
CDFI Geographic Service Provision in Mississippi	Number of Respondent CDFIs
Multi-state (includes CDFIs headquartered in other states that serve Mississippi)	2
Single state	4
Multicounty	6
Multi-census tract	1

Note: No national CDFIs headquartered in Mississippi are represented in the survey sample. One Mississippi respondent (7.1 percent) did not respond to this question.

Source: Survey results from the Federal Reserve Bank of Richmond's 2015 Survey of CDFIs in the Southeast



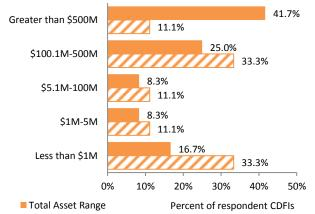
Types of CDFIs



Each of the following products and services had 11 responses:

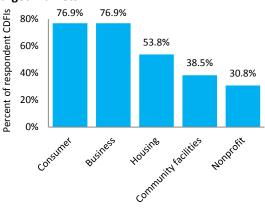
- Business loans
- Consumer loans

Dollar Ranges of Total Assets and Loan Funds





Target Markets



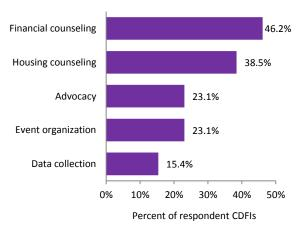
Mississippi

Respondent CDFI

Depository services to individuals

Financial education

Non-Lending Products and Services Provided

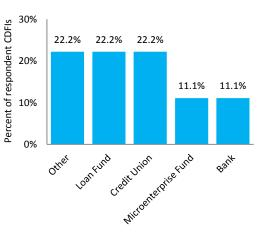


NORTH CAROLINA

Number of respondent CDFIs: 10 Total number of CDFIs: 13 Response rate: 76.9%

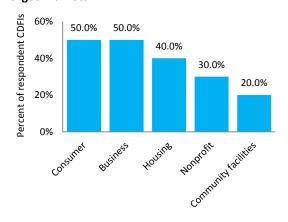
CDFI Geographic Service Provision in North Carolina	Number of Respondent CDFIs
National	1
Multistate (includes CDFIs	1
headquartered in other	
states that serve North	
Carolina)	
Single state	3
Multicounty	4
Single county	1

Note: One North Carolina respondent (10.0 percent) did not respond to this question. **Source:** Survey results from the Federal Reserve Bank of Richmond's 2015 Survey of CDFIs in the Southeast.

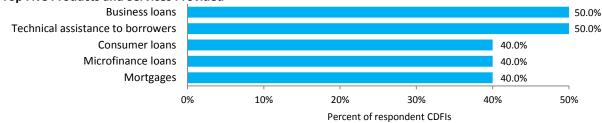


Types of CDFIs

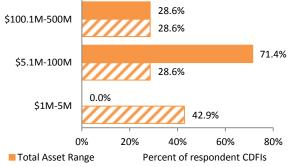




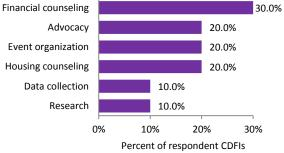
Top Five Products and Services Provided



Dollar Ranges of Total Assets and Loan Funds



Non-Lending Products and Services Provided



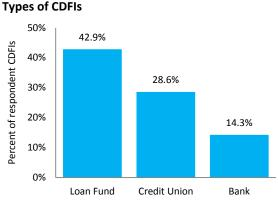
Total Loan Fund Range

SOUTH CAROLINA

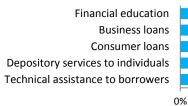
Number of respondent CDFIs: 7 Total number of CDFIs: 12 Response rate: 58.3%

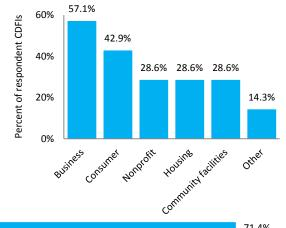
CDFI Geographic Service Provision in South Carolina Multistate (includes CDFIs headquartered in other states that serve South Carolina)	Number of Respondent CDFIs 5	South Carolina
Single state	2) ISM
Multicounty	3	
Single county	1	Respondent CDFI

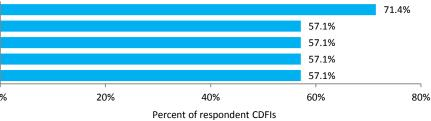
Note: No national CDFIs headquartered in South Carolina are represented in the survey sample. Source: Survey results from the Federal Reserve Bank of Richmond's 2015 Survey of CDFIs in the Southeast.









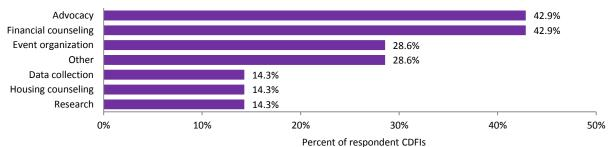


Target Markets

Dollar Ranges of Total Assets and Loan Funds

Data not reported because of too few observations.

Non-Lending Products and Services Provided



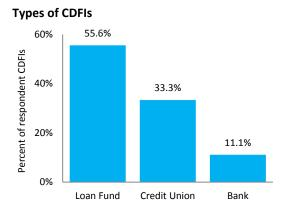
Community Scope | Volume 4, Issue 1

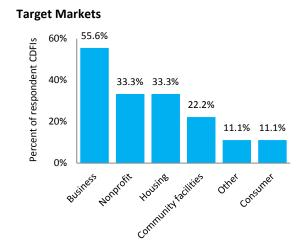
TENNESSEE

Number of respondent CDFIs: 9 Total number of CDFIs: 13 Response rate: 69.2%

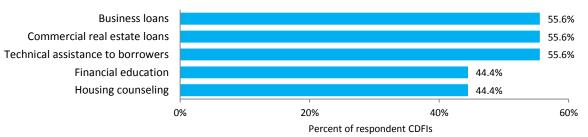
CDFI Geographic Service Provision in Tennessee	Number of Respondent CDFIs		
Multistate (includes CDFIs	5	and a second sec	
headquartered in other states		Å	Tennessee
that serve Tennessee)		Ard .	Territessee
Single state	4	2	
Multicounty	2		Respondent CDF
Single county	1		
Single census tract	1		

Note: No national CDFIs headquartered in Tennessee are represented in the survey sample. Source: Survey results from the Federal Reserve Bank of Richmond's 2015 Survey of CDFIs in the Southeast.



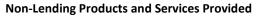


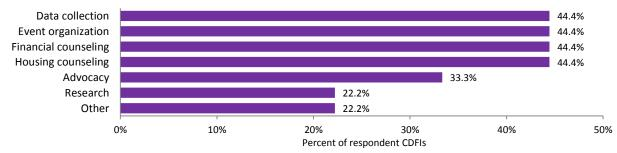
Top Five Products and Services Provided



Dollar Ranges of Total Assets and Loan Funds

Data not reported because of too few observations.



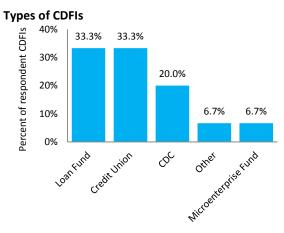


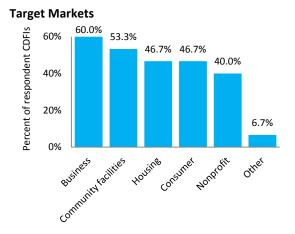
VIRGINIA

Number of respondent CDFIs: 15 Total number of CDFIs: 16 Response rate: 93.8%

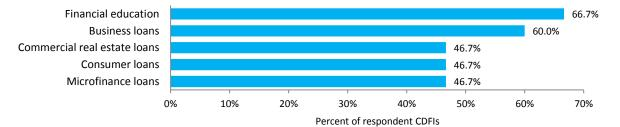
CDFI Geographic Service Provision in Virginia	Number of Respondent CDFIs	
National	1	e e
Multistate (includes CDFIs	13	\sim \sim
headquartered in other states		••
that serve Virginia)		Virginia
Single state	2	Virginia O
Multicounty	3	
Single county	1	Respondent CDFI
Multicity	1	
Single census tract	1	

Note: One Virginia respondent (6.7 percent) selected "Don't know." **Source:** Survey results from the Federal Reserve Bank of Richmond's 2015 Survey of CDFIs in the Southeast.





Top Five Products and Services Provided



Dollar Ranges of Total Assets and Loan Funds Non-Lending Programs and Services Provided 7.1% Financial counseling 80.0% Greater than \$500M 15.4% 21.4% Data collection 40.0% \$100.1M-500M 15.4% Housing counseling 40.0% 35.7% \$5.1M-100M 30.8% Advocacy 33.3% 35.7% \$1M-5M 15.4% Event organization 33.3% 0.0% Less than \$1M 23.1% Research 20.0% 10% 20% 40% 0% 30% 0% 20% 40% 60% 80% Total Asset Range Percent of respondent CDFIs Percent of respondent CDFIs Total Loan Fund Range



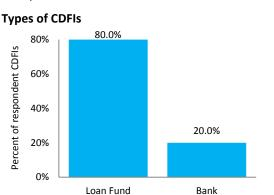
WEST VIRGINIA

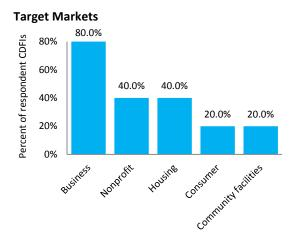
Number of respondent CDFIs: 5 Total number of CDFIs: 6 Response rate: 83.3%

CDFI Geographic Service Provision in West Virginia	Number of Respondent CDFIs
Multistate (includes CDFIs headquartered in other states that serve West Virginia)	5
Single state	2
Multicounty	1
Multi-census tract	1

Note: No national CDFIs headquartered in West Virginia are represented in the survey sample.

Source: Survey results from the Federal Reserve Bank of Richmond's 2015 Survey of CDFIs in the Southeast.



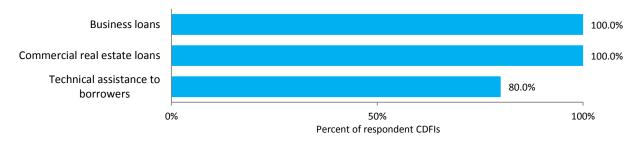


West Virginia

Respondent CDFI

Ö

Top Three Products and Services Provided



Dollar Ranges of Total Assets and Loan Funds

Data not reported because of too few observations.

Non-Lending Products and Services Provided

Each of the following functions had one response:

- Advocacy
- Data collection
- Event organization

- Research
- Other