VIRGINIA

Number of respondent CDFIs: 15 Total number of CDFIs: 16 Response rate: 93.8%

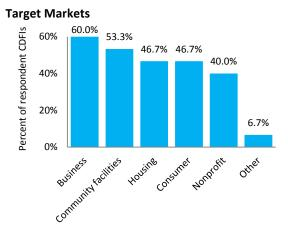
| CDFI Geographic Service | Number of |
|-------------------------------|------------------|
| Provision in Virginia | Respondent CDFIs |
| National | 1 |
| Multistate (includes CDFIs | 13 |
| headquartered in other states | |
| that serve Virginia) | |
| Single state | 2 |
| Multicounty | 3 |
| Single county | 1 |
| Multicity | 1 |
| Single census tract | 1 |



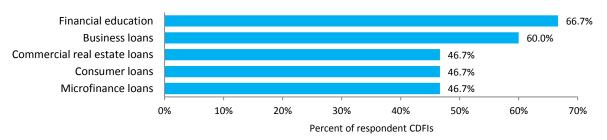
Note: One Virginia respondent (6.7 percent) selected "Don't know."

Source: Survey results from the Federal Reserve Bank of Richmond's 2015 Survey of CDFIs in the Southeast.

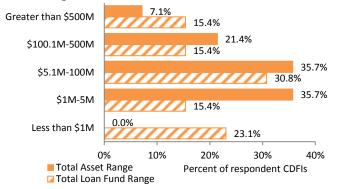
Types of CDFIs 40% Percent of respondent CDFIs 33.3% 33.3% 30% 20.0% 20% 6.7% 6.7% 10% 0% Credit Union Loan Fund COC



Top Five Products and Services Provided







Non-Lending Programs and Services Provided

